



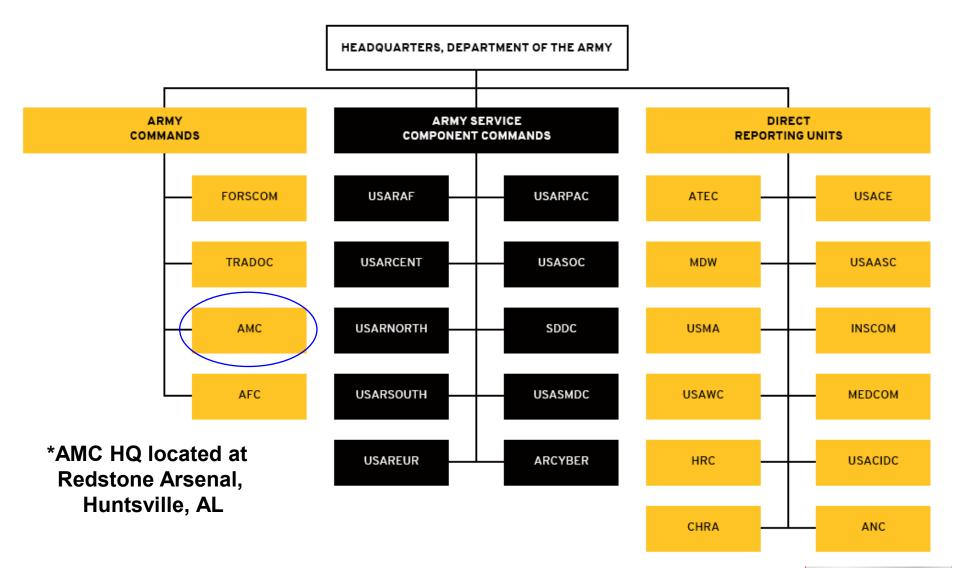
Agenda

- Army Command Structure
- Army Contracting Command Organization
- Army Contracting Command-Orlando (ACC-ORL) Organization
- ACC-ORL Vision & Mission Statement
- ACC-ORL Customer Base
- ACC-ORL Contract Action Trends
- ➤ ACC-ORL FY23 Top Ten Obligations (Small & Large Business)
- ➤ ACC-ORL PALT Industry Days
- Questions





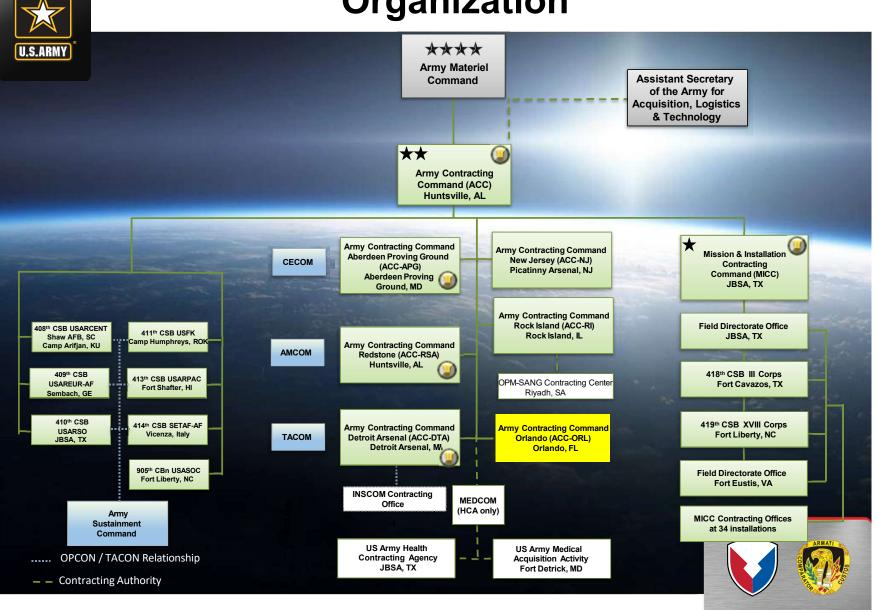
Army Command Structure





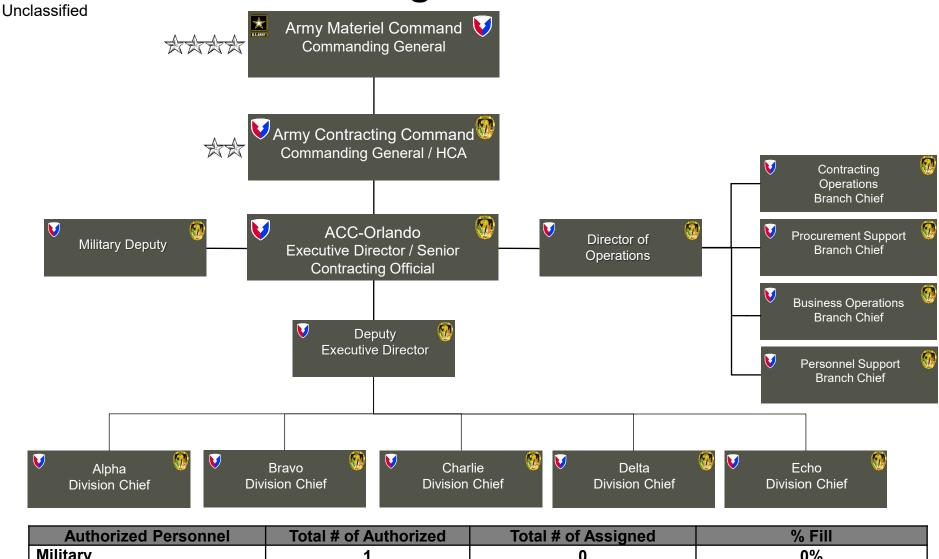


Army Contracting Command Organization



U.S.ARMY)*

Army Contracting Command-Orlando Organization



Authorized Personnel	Total # of Authorized	Total # of Assigned	% Fill
Military	1	0	0%
DA Civilian	181	180	99%
Contractors	4	4	100%
Total:	186	184	99%



Army Contracting Command-Orlando Vision and Mission

Vision:

To establish Army Contracting
Command-Orlando as the premiere
Contracting Center of Excellence,
providing operationalized contracting
solutions Globally to Army stakeholders

Mission:

Provide tailored contracting solutions in support of Joint Warfighters, Anytime,

Anywhere







Army Contracting Command-Orlando Customer Base



Enabling Readiness and Modernization





Army Contracting Command-Orlando Trends by FY



FY	Actions	Obligations
19	2295	\$2.94B
20	2510	\$2.38B
21	2533	\$2.42B
22	2247	\$2.11B
23	2301	\$2.28B

Average

Actions: 2377

Obligations:\$2.43B

FY23 Statistics

Competition: \$1.32B

Small Business: \$357M

SDB: \$132M

SDVOSB: \$42.6M

Woman Owned: \$9.8M

HUB Zone: \$89K

Cost Savings:

Unliquidated Obligations

Goal: 71% Achieved: 83.69%

Goal: 20.69% Achieved: 24.64%

Goal: 5.96% Achieved: 9.1%

Goal: 2.16% Achieved: 2.94%

Goal: 1.05% Achieved: 0.68%

Goal: 0.03% Achieved: .01%

Goal: N/A Achieved: \$43.58M

Goal: \$42.0M Achieved: \$56.6M







Army Contracting Command-Orlando FY23 Top Ten Obligations (Large Business)

Company Name	CAGE Code	Dollars Obligated	# of Actions
Lockheed Martin Corp.	16331	\$396.7M	381
Cole Engineering Services, Inc.	3VFR8	\$278.0M	61
General Dynamics Information Technology, Inc.	07MU1	\$176.1M	30
Cubic/Valiant Global Defense	0K831	\$105.8M	59
Defense Energy CoE	7A1D2	\$100.0M	78
National Security Technology Accelerator	88H13	\$78.1M	68
Jacobs Technology	096A3	\$70.7M	44
Advanced Technology International	1G3V8	\$70.3M	34
General Dynamics Mission Systems, Inc.	1VNY6	\$61.7M	71
Raytheon Company	04071	\$47.9M	24





Army Contracting Command-Orlando FY23 Top Ten Obligations (Small Business)

Company Name	CAGE Code	Dollars Obligated	# of Actions
Phoenix Logistics, LLC	0SCJ7	\$88.0M	56
Sustainable System Solutions, LLC	8BHX4	\$61.6M	64
Capstone Corporation	0CYN3	\$29.4M	21
XL Scientific, LLC	73S36	\$27.8M	20
Griffon Aerospace, Inc.	1MZ42	\$27.4M	38
Riptide Software, Inc.	1QPK2	\$22.5M	45
Seneca Global Services, Inc.	5B1S6	\$19.6M	69
Translang, Ltd.	1TQU9	\$16.3M	3
Pinnacle Solutions, Inc.	4ZVK2	\$15.8M	16
Lintech-Pragmatics JV	70X80	\$10.2M	4





Army Contracting Command-Orlando PALT Industry Days

Procurement Administrative Lead Time (PALT) Industry Days

- > Provides industry the opportunity to request updates on any ACC-ORL procurement
- Conducted as a hybrid session; in-person attendees and virtual via MS Teams
- Registration and Industry questions solicited in advance via SAM.gov
- Session scheduled for one hour (1100-1200)
- > Joint, multi-functional panel, to include Requiring Activity representatives
- > Government does not provide procurement sensitive information
- Updated ACC-ORL Workload POC chart posted prior to each session
- > PALT briefing slides published after each session via SAM.gov
- Over 19,000 Industry partners have attended since inception in 2011
- ➤ Upcoming 2024 PALT sessions:

9 July	10 September
13 August	8 October
	12 November

ARMAT





Army Contracting Command-Orlando POCs: Mr. Fran Fierko, francis.x.fierko.civ@army.mil

Mr. Brad Tinch, ryan.b.tinch.civ@army.mil

